

# Japan is Famous for...

## **Instructions for Creating an**

## **Interesting Book or Poster for Show and Tell**

## Suggestions on how to use this document:

### **Suggestion 1**: Ready-to-Print Book

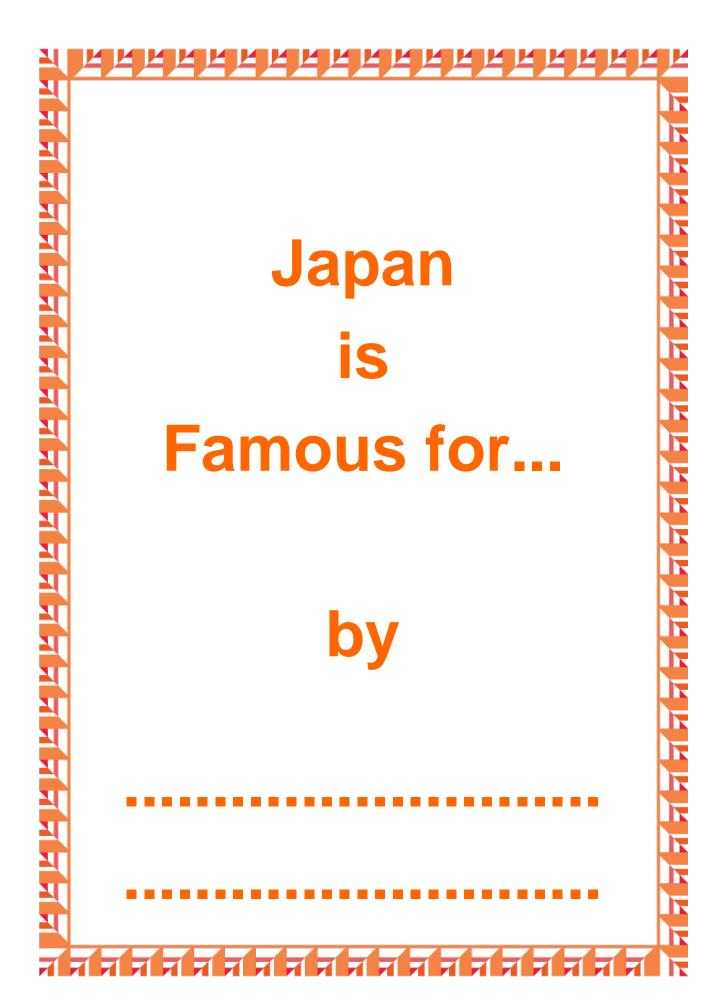
- **★** Print pages 2 to 5 of this document.
- **★** Add your child's name to the space provided on the title page.
- ★ Staple all pages of your child's book down the left hand side OR attach one staple to the top left hand corner of the book.
- ★ Present to class! (Your child's teacher will assist with reading if needed).


### **Suggestion 2: Make a Poster**

- **★** Print pages 2 to 5 of this document.
- ★ Add your child's name to the title page and paste your title onto the centre of a piece of poster-size cardboard.
- **★** Cut all pictures and captions and paste them around the title.
- ★ Present to class! (Your child's teacher will assist with reading if needed).

#### **Suggestion 3: Do-it-Yourself Book**

- **★** Print page 2 of this document (ie. the title page).
- **★** Add your child's name to the space provided on the title page.
- **★** Print 6 copies of page 6 (ie. the framed, blank book page ready for your child's illustrations and labels).
- **★** Draw and label 1 item per page....OR....Find, cut, glue and label 1 item per page using suitable images from the Internet, magazines or your own photograph collection.
- ★ Staple all pages of your child's book down the left hand side OR attach one staple to the top left hand corner of the book.
- ★ Present to class! (Your child's teacher will assist with reading if needed).





The art of paper folding called origami



Mount Fuji


HAHAHAHAHAHAHAHAH



Traditional clothing called kimonos



A food called sushi



**Bullet trains** 



Eating with chopsticks

